

Rentometer, Inc.

sales@rentometer.com www.rentometer.com



Edgewater, FL

Results based on 5, 2-bedroom House rentals seen within 6 months in a 5.00 mile radius.

AVERAGE \$2,400 ±17% **MEDIAN**

25TH PERCENTILE

75TH PERCENTILE

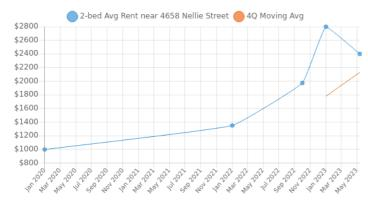
\$2,700

\$1,790

\$3,011

Report generated: 13 May 2023

Historical Trend Line



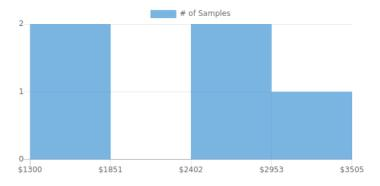
Summary Statistics

Sample Size	5
Sample Min	\$1,300
Sample Max	\$3,500
Sample Median	\$2,700
Sample Mean	\$2,400
Sample Standard Deviation	\$905
25th - 75th Percentile	\$1,790 – 3,011
10th - 90th Percentile	\$1,241 - 3,560
5th - 95th Percentile	\$912 - 3,889

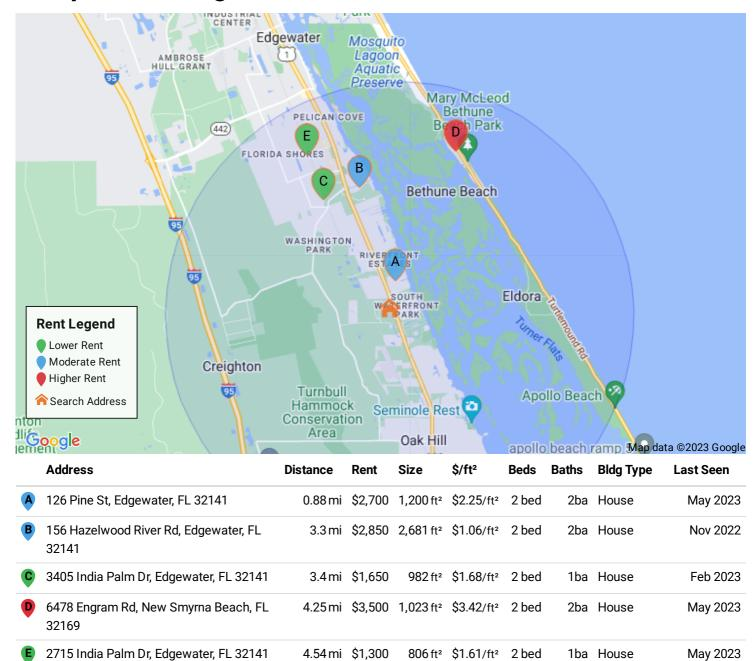
Average Rent by Bedroom Type



Rent Distribution



Sample of Listings Used



Public Record Data

This information is compiled from various public sources and has not been verified by Rentometer. We do not have the ability to change this information.

Vitals		Property Size		
Bedrooms	2	Building Area	1,058 ft²	
Baths	1	Lot Area	0.1720 acres	
Year Built	1984	Lot Dimensions	0.0×50.0	
Property Use Group	Residential			
Tax Information		Deed Information		
Year Assessed	2022	Mortgage Amount	\$	
Assessed Value	\$88,008	Mortgage Date		
Tax Fiscal Year	2022	Lender Name	Lender Name	
Tax Rate Area	600			
Tax Billed Amount	\$1,343.60			
Sale Information		Other Information		
Assessor Last Sale Date	2008-07-10	Roof Material	Metal	
Assessor Last Sale Amount	\$0	HVAC Cooling Detail	Unknown	
Deed Last Sale Date		HVAC Heating Detail	Forced Air	
Deed Last Sale Amount	\$	HVAC Heating Fuel	Electric	

The research and data included in this report is aggregated from a variety of sources and many are third parties that are not affiliated with Rentometer, Inc. The information is believed to be accurate, but Rentometer, Inc. does not provide a warranty of any kind, either expressed or implied.

Copyright ©2023 Rentometer, Inc.